



Information

This presentation has been prepared for information purposes only. This presentation (i) is by necessity a summary of more detailed information, (ii) is not intended and should not be used to form the basis of any investment decision, and (iii) does not purport to be full or complete. The Company has not independently verified the information contained herein and does not undertake any obligation to do so. This document is not intended to be and does not constitute an offer, or a solicitation of any offer, to buy or sell securities in any jurisdiction, including the United States. This document should not be construed as a prospectus or offering document and investors should not subscribe for or purchase any shares in the Company on the basis of or in reliance on the information in this document or any information provided at any presentation in connection herewith. Neither the receipt of this document, nor any information contained herein constitutes, or shall be relied upon as constituting, the giving of investment advice by the Company.

The Company makes no representation or warranty, expressed or implied, as to the accuracy or completeness of this presentation and the information contained herein. Accordingly, none of the Company, or any of its principal shareholders or subsidiary undertakings or any of such person's officers or employees or advisors accepts any liability whatsoever arising directly or indirectly from the use of this document. Any estimates and projections included in this presentation have been prepared by the Company on the basis of historical information and assumptions which, in its opinion, are believed to be reasonable. However, there can be no assurance that any anticipated results will be realised or that actual results will not be significantly higher or lower than those estimated or projected. The information in this document may include forward-looking statements. Such statements involve known and unknown risks, uncertainties and other important factors that may cause the Company's actual results, performance or achievements to be materially different from any future results, performances or achievements expressed or implied by the forward-looking statements.

Forward-looking statements may include, but are not limited to, projections of revenue, statements relating to future financial performance, the growth of the market for the Company's services, expansion plans and opportunities and statements regarding the Company's plans, strategies and objectives for future operations and certain contingent or estimated future liabilities. You can identify forward-looking statements by terminology such as "may", "will", "should", "expect", "plan", "anticipate", "believe", "estimate", "predict", "potential" or "continue", the negative of such terms or other comparable terminology. Forward-looking statements reflect the Company's current views about future events, are based on assumptions, and are subject to known and unknown risks and uncertainties and assumptions. Many of the factors that will determine future events or achievements are beyond the Company's ability to control or predict. In the light of these risks, uncertainties and assumptions, the events in the forward-looking statements may not occur. No one undertakes to update or revise any such forward-looking statement and no representation or warranty is given as to the achievement or reasonableness of future projections, management targets, estimates, prospect or returns, if any.

Legal and regulatory restrictions in general

The presentation is not a legal document and no action has been taken to qualify this presentation under the laws of any jurisdiction and its possession or use in any manner contrary to any applicable law is expressly prohibited by the Company. The recipient should inform itself about and observe any applicable legal and regulatory requirements in its jurisdiction. The distribution of this presentation in certain jurisdictions may be restricted by law and regulation, and accordingly, the recipient represents that it is able to receive this presentation without contravention of any unfulfilled registration requirements or other legal or regulatory restrictions in the jurisdiction in which it resides or conducts business. This presentation is governed by and shall be construed in accordance with Danish law. Any proceedings arising out of or in connection with this presentation shall exclusively be instituted in a Danish court.



Today's presenters



MICHAEL LARSEN

Group CEO



CHRISTIAN D. JAKOBSEN

Group CFO



AGENDA

Highlights

Financial review

Other key figures

Outlook and mid-term target

Q&A





2023 highlights

Highlights

Financial review
Other key figures
Outlook & mid-term targ







CHALLENGING MARKET DYNAMICS



DECLINING FREIGHT RATES AND VOLUMES

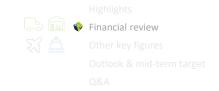


ORGANIC GROWTH DECLINE FOR BOTH DIVISIONS



2023 GUIDANCE ACHIEVED





Financial review: Group (I/II)

		Q4			Full year	
DKKm	2023	2022	Δ	2023	2022	Δ
Net revenue	2,001	2,496	(19.8)%	8,338	10,224	(18.4)%
Gross profit	463	518	(10.6)%	1,866	2,012	(7.3)%
Adjusted EBIT	171	173	(1.2)%	630	758	(16.9)%
Gross margin	23.1%	20.8%	2.3 p.p.	22.4%	19.7%	2.7 p.p.
Operating margin	8.5%	6.9%	1.6 p.p.	7.6%	7.4%	0.2 p.p.
Conversion ratio	36.9%	33.4%	3.5 p.p.	33.8%	37.7%	(3.9) p.p.

Net revenue growth components (year-on-year)

	Discont'd	Start-ups	Existing	Organic	M&A	FX	Total
Q4 2023	0.0%	0.2%	(19.1)%	(18.9)%	0.3%	(1.2)%	(19.8)%
FY 2023	0.0%	0.2%	(20.5)%	(20.3)%	3.7%	(1.8)%	(18.4)%

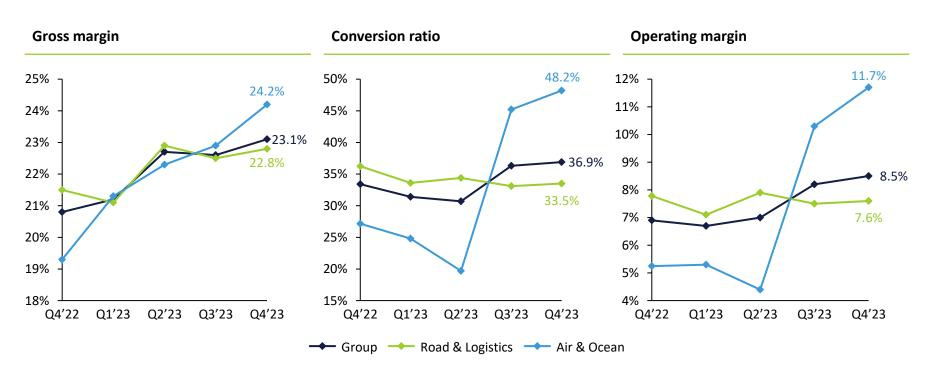
COMMENTS

- Challenging market conditions for both divisions
- Lower freight rates and lower volumes led to softer results.
- Gross margin increase, despite decrease in gross profit, driven by passthrough effects on revenue.
- Operating margin sustained by cost discipline and AGL earn-out release.





Financial review: Group (II/II)







Financial review: Road & Logistics

	Q4			Full year			
DKKm	2023	2022	Δ	2023	2022	Δ	
Net revenue	1,530	1,658	(7.7)%	6,212	6,880	(9.7)%	
Gross profit	349	356	(2.0)%	1,386	1,446	(4.1)%	
Adjusted EBIT	117	129	(9.3)%	467	544	(14.2)%	
Gross margin	22.8%	21.5%	1.3 p.p.	22.3%	21.0%	1.3 p.p.	
Operating margin	7.6%	7.8%	(0.2) p.p.	7.5%	7.9%	(0.4) p.p.	
Conversion ratio	33.5%	36.2%	(2.7) p.p.	33.7%	37.6%	(3.9) p.p.	

Net revenue growth components (year-on-year)

	Discont'd	Start-ups	Existing	Organic	M&A	FX	Total
Q4 2023	0.0%	0.2%	(7.5)%	(7.3)%	0.5%	(0.9)%	(7.7)%
FY 2023	0.0%	0.2%	(8.8)%	(8.6)%	0.8%	(1.9)%	(9.7)%

COMMENTS

- Negative organic growth driven by reduced spot activity and prices and lower fuel prices.
- Gross margin increase due to downward pressure on freight rates.
- Focus on contracted revenue, new sales and cost base adjustments.





Financial review: Air & Ocean

	Q4			Full year			
DKKm	2023	2022	Δ	2023	2022	Δ	
Net revenue	472	838	(43.7)%	2,126	3,444	(36.4)%	
Gross profit	114	162	(29.6)%	480	566	(15.2)%	
Adjusted EBIT	55	44	25.0%	163	214	(23.8)%	
Gross margin	24.2%	19.3%	4.9 p.p.	22.6%	16.9%	5.7 p.p.	
Operating margin	11.7%	5.3%	6.4 p.p.	7.7%	6.4%	1.3 p.p.	
Conversion ratio	48.2%	27.2%	21.0 p.p.	34.0%	37.8%	(3.8) p.p.	

Net revenue growth components (year-on-year)

	Discont'd	Start-ups	Existing	Organic	M&A	FX	Total
Q4 2023	0.0%	0.0%	(41.9)%	(41.9)%	0.0%	(1.8)%	(43.7)%
FY 2023	0.0%	0.2%	(44.8)%	(44.6)%	9.8%	(1.6)%	(36.4)%

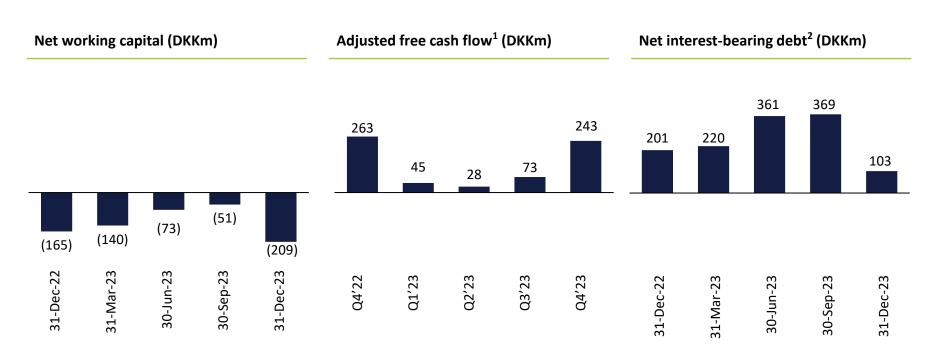
COMMENTS

- Negative organic growth driven by declining freight rates and volumes impacted by extended destocking cycle.
- Gross margin increase related to declining freight rates.
- The operating margin is positively impacted by the earn-out provision release connected to the AGL acquisition.



Other key figures

Highlights
Financial review
Other key figures
Outlook & mid-term target



¹⁾ Cash flow from operating activities + cash flow from investing activities + special items (addback) – repayment of lease liabilities + acquisition of business activities (addback). 2) Excluding IFRS 16.



Full-year outlook 2024

Highlights

Financial review

Outlook & mid-term target

DKKm	2023 realised	2024 outlook
Adjusted EBIT	630	500 – 580

Key assumptions

- The outlook assumes an expected overall flat market environment with soft macroeconomics and continued muted consumer confidence.
- The Road & Logistics division is anticipated to persist in the current market environment for 2024, characterised by low freight rates, soft volumes, and challenging spot markets.
- The Air & Ocean division is anticipated to continuously operate in the current market environment, characterised by low freight rates and oversupply of freight capacity, resulting in adverse impacts for both freight rates and yields.
- For both divisions, we continue to closely monitor the activity and to adjust capacity and cost base accordingly.
- The outlook for 2024 includes the effects of the acquisition of RTC Transport as of February 2024. The outlook does not include potential impact from other acquisitions during 2024, if any.
- The outlook further assumes currency exchange rates at current levels.
- Financial and geopolitical uncertainty remains elevated and the assumptions underlying the outlook may change.





Medium-term financial target

ighlights

Financial review

Other key figures

Outlook & mid-term target

Target DKK 1 billion

in adjusted EBIT no later than 2027.

Key assumptions

- NTG will strive to achieve the medium-term target with organic growth and M&A, financed by the cash flow and credit facilities of the Company.
- Assumes a leverage ratio less than 3.0.
- No assumptions of capital raises, albeit NTG will continue to evaluate capital increases as a source of funding for larger acquisitions.
- Assumes no additional material adverse events affecting regional and global cargo volumes and trade patterns, and NTG continuing to develop the business, establish start-ups, and execute the M&A agenda.

