



#### Information

This presentation has been prepared for information purposes only. This presentation (i) is by necessity a summary of more detailed information, (ii) is not intended and should not be used to form the basis of any investment decision, and (iii) does not purport to be full or complete. The Company has not independently verified the information contained herein and does not undertake any obligation to do so. This document is not intended to be and does not constitute an offer, or a solicitation of any offer, to buy or sell securities in any jurisdiction, including the United States. This document should not be construed as a prospectus or offering document and investors should not subscribe for or purchase any shares in the Company on the basis of or in reliance on the information in this document or any information provided at any presentation in connection herewith. Neither the receipt of this document, nor any information contained herein constitutes, or shall be relied upon as constituting, the giving of investment advice by the Company.

The Company makes no representation or warranty, expressed or implied, as to the accuracy or completeness of this presentation and the information contained herein. Accordingly, none of the Company, or any of its principal shareholders or subsidiary undertakings or any of such person's officers or employees or advisors accepts any liability whatsoever arising directly or indirectly from the use of this document. Any estimates and projections included in this presentation have been prepared by the Company on the basis of historical information and assumptions which, in its opinion, are believed to be reasonable. However, there can be no assurance that any anticipated results will be realised or that actual results will not be significantly higher or lower than those estimated or projected. The information in this document may include forward-looking statements. Such statements involve known and unknown risks, uncertainties and other important factors that may cause the Company's actual results, performance or achievements to be materially different from any future results, performances or achievements expressed or implied by the forward-looking statements.

Forward-looking statements may include, but are not limited to, projections of revenue, statements relating to future financial performance, the growth of the market for the Company's services, expansion plans and opportunities and statements regarding the Company's plans, strategies and objectives for future operations and certain contingent or estimated future liabilities. You can identify forward-looking statements by terminology such as "may", "will", "should", "expect", "plan", "anticipate", "believe", "estimate", "predict", "potential" or "continue", the negative of such terms or other comparable terminology. Forward-looking statements reflect the Company's current views about future events, are based on assumptions, and are subject to known and unknown risks and uncertainties and assumptions. Many of the factors that will determine future events or achievements are beyond the Company's ability to control or predict. In the light of these risks, uncertainties and assumptions, the events in the forward-looking statements may not occur. No one undertakes to update or revise any such forward-looking statement and no representation or warranty is given as to the achievement or reasonableness of future projections, management targets, estimates, prospect or returns, if any.

#### Legal and regulatory restrictions in general

The presentation is not a legal document and no action has been taken to qualify this presentation under the laws of any jurisdiction and its possession or use in any manner contrary to any applicable law is expressly prohibited by the Company. The recipient should inform itself about and observe any applicable legal and regulatory requirements in its jurisdiction. The distribution of this presentation in certain jurisdictions may be restricted by law and regulation, and accordingly, the recipient represents that it is able to receive this presentation without contravention of any unfulfilled registration requirements or other legal or regulatory restrictions in the jurisdiction in which it resides or conducts business. This presentation is governed by and shall be construed in accordance with Danish law. Any proceedings arising out of or in connection with this presentation shall exclusively be instituted in a Danish court.



# **Today's presenters**



**MICHAEL LARSEN** 

**Group CEO** 



**CHRISTIAN D. JAKOBSEN** 

**Group CFO** 



# **AGENDA**

Highlights

Financial review

Other key figures

Outlook and mid-term target

Q&A





# 2021 highlights

### Highlights

Other key figure

Outlook and mid-term target

ŘΑ



CAPACITY SHORTAGES
AND MARKET
VOLATILITY



2021 FINANCIAL
RESULTS IN LINE WITH
OUTLOOK



INTEGRATIONS ON TRACK FOR ALL ACQUISITIONS



2022 OUTLOOK AND UPDATED MEDIUM-TERM TARGET



PUBLICATION OF SUSTAINABILITY REPORT





# Financial review: Group (I/II)

		Q4			Full year	
DKKm	2021	2020	Δ	2021	2020	Δ
Net revenue	2,171.7	1,425.4	52.4%	7,301.9	5,332.2	36.9%
Gross profit	489.6	349.9	39.9%	1,592.1	1,238.4	28.6%
Adjusted EBIT	160.5	82.1	95.5%	542.0	260.7	107.9%
Gross margin	22.5%	24.5%	(2.0) p.p.	21.8%	23.2%	(1.4) p.p.
Operating margin	7.4%	5.8%	1.6 p.p.	7.4%	4.9%	2.5 p.p.
Conversion ratio	32.8%	23.5%	9.3 p.p.	34.0%	21.1%	12.9 p.p.

### Net revenue growth components (year-on-year)

	Discont'd	Start-ups	Existing	Organic	M&A	FX	Total
Q4 2021	(2.6)%	0.0%	34.8%	32.2%	19.6%	0.6%	52.4%
FY 2021	(2.2)%	0.5%	26.5%	24.8%	12.2%	(0.1)%	36.9%

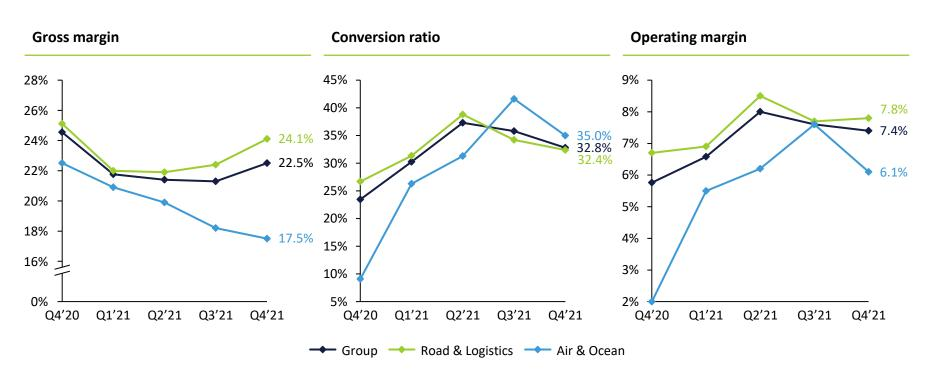
#### **COMMENTS**

- Gross profit increased 28.6% in 2021.
- Gross margin development driven by market volatility, capacity shortages, and increasing input factor prices.
- Adjusted EBIT increased 107.9% in 2021.
- Operating margin development driven by increased efficiency.






# Financial review: Group (II/II)







### Financial review: Road & Logistics

	Q4			Full year			
DKKm	2021	2020	Δ	2021	2020	Δ	
Net revenue	1,651.7	1,106.1	49.3%	5,547.7	4,274.7	29.8%	
Gross profit	398.5	277.8	43.4%	1,259.9	979.3	28.7%	
Adjusted EBIT	129.2	74.2	74.1%	429.8	247.0	74.0%	
Gross margin	24.1%	25.1%	(1.0) p.p.	22.7%	22.9%	(0.2) p.p.	
Operating margin	7.8%	6.7%	1.1 p.p.	7.7%	5.8%	1.9 p.p.	
Conversion ratio	32.4%	26.7%	5.7 p.p.	34.1%	25.2%	8.9 p.p.	

### Net revenue growth components (year-on-year)

	Discont'd	Start-ups	Existing	Organic	M&A	FX	Total
Q4 2021	(1.3)%	0.0%	25.3%	24.0%	25.3%	0.0%	49.3%
FY 2021	(1.2)%	0.2%	15.5%	14.5%	15.2%	0.1%	29.8%

#### **COMMENTS**

- Gross profit increased 28.7% in 2021.
- Gross margin effect of increasing input prices partially offset by surcharges.
- Adjusted EBIT increased 74.0% in 2021.
- Operating margin driven by activity levels, restructurings in 2020, acquisitions, and positive one-off effect of DKK 20 million in Q2 2021.





### Financial review: Air & Ocean

	Q4			Full year			
DKKm	2021	2020	Δ	2021	2020	Δ	
Net revenue	520.0	319.3	62.9%	1,753.5	1,057.0	65.9%	
Gross profit	90.9	71.8	26.6%	331.9	259.0	28.1%	
Adjusted EBIT	31.8	6.5	389.2%	112.3	12.1	828.1%	
Gross margin	17.5%	22.5%	(5.0) p.p.	18.9%	24.5%	(5.6) p.p.	
Operating margin	6.1%	2.0%	4.1 p.p.	6.4%	1.1%	5.3 p.p.	
Conversion ratio	35.0%	9.1%	25.9 p.p.	33.8%	4.7%	29.1 p.p.	

### Net revenue growth components (year-on-year)

	Discont'd	Start-ups	Existing	Organic	M&A	FX	Total
Q4 2021	(7.1)%	0.0%	67.8%	60.7%	0.0%	2.1%	62.8%
FY 2021	(6.5)%	1.5%	71.5%	66.5%	0.0%	(0.6)%	65.9%

#### **COMMENTS**

- Gross profit increased 28.1% in 2021.
- Gross margin development driven by increasing passthrough revenue.
- Adjusted EBIT increased 828.1% in 2021.
- Operating margin driven by higher activity levels, scalability, and restructurings in 2020.

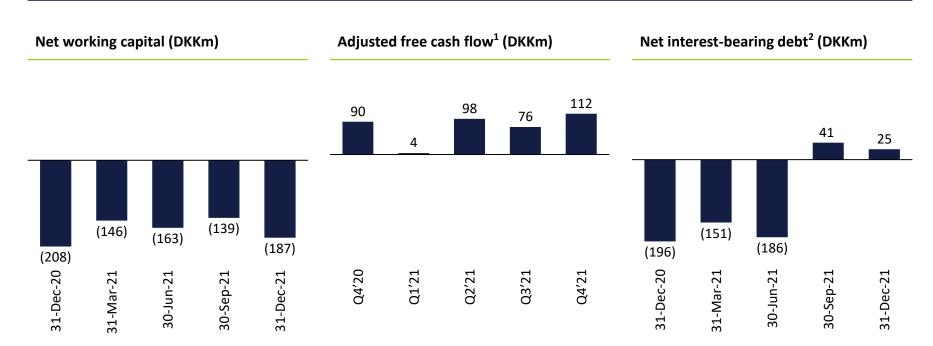


## Other key figures

Highlights
Financial review

Other key figures

Outlook and mid-term target



<sup>1)</sup> Cash flow from operating activities + cash flow from investing activities + special items (addback) – repayment of lease liabilities + acquisition of business activities (addback). 2) Excluding IFRS 16.



# Full-year outlook 2022

Highlights Financial review

Outlook and mid-term target

DKKm	2021 realised	2022 outlook
Net revenue	7,301.9	7,800 – 8,300
Adjusted EBIT	542.0	570 – 630

### **Principal assumptions**

The outlook for 2022 assumes a stable macroeconomic environment with no additional material adverse events affecting regional and global cargo volumes and trade patterns.





# Medium-term financial target

Highlights

Financial review

Outlook and mid-term target

### **Previous targets**

#### Revenue

- Taket organic revenue growth above market growth
- Target double ligit total growth

### **Adjusted EBIT:**

 Target adjusted EBIT margin of 4-5%

### **New target**

# Target DKK 1 billion in adjusted EBIT no later than 2027.

#### **Principal assumptions**

- NTG will strive to achieve the medium-term target with organic growth and M&A, financed by the cash flow and credit facilities of the company.
- Assumes a leverage ratio of less than 3.0.
- No assumptions of capital raises in the equity capital markets, albeit NTG will continue to evaluate capital increases as a source of funding for larger acquisitions.
- Assumes a stable macroeconomic environment and NTG continuing to develop the business, establish start-ups, and execute its M&A agenda.



